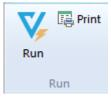
Query Menu

VIGILENS DESIGN	ER Home	Customisation	Query		
Run Frint	Open Solution	ame V Lin	serted Files nked Queries esult Files	Paste	A ★→ →A Export Import
Run	Edit	Fil	e	Clipboard	Translations

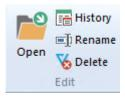
This menu appears only if a query is selected in one of the panels.

Run



- Execute = executes the query using the interactive restitution mode defined at the query level.
- Print = prints the summary of the query.

Edit



Most of these buttons are not used very much, as they have intuitive shortcuts.

- Open = open in edition the selected query = double click on the query.
- Rename = single click on a query or F2 on an already selected query.
- Delete = button Delete on the keyboard.

The History button details the modifications and publications of the selected query.

Last update: 2020/09/10 en:v8_0_0:designer:menus:requete:start https://vigilens.wiki/dokuwiki/doku.php?id=en:v8_0_0:designer:menus:requete:start&rev=1599745553 15:45

₫.	History
Create : 25/01/2019 Modify Share	9 13:11:06 (ALLIER)
01/09/2020 17:08 09/07/2020 17:07 16/06/2020 10:24 29/05/2020 11:09 29/05/2020 10:01	20 DEMO_EN
[Close
0	History
Create : 25/01/2019 Modify Share	HISTORY
Create : 25/01/2019 Modify Share 01/09/2020 17:08 16/06/2020 10:24 29/05/2020 11:09 29/05/2020 10:03	HISTORY

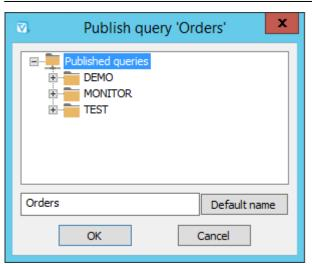
File



Publish



Once the development of a query is complete, it must be published to make it accessible to other users. A location in the shared directory is then requested, as well as a name. Overwriting a shared query is possible with a warning.



It is not necessary to publish subqueries, only the final execution request must be published (subqueries are automatically integrated into the main request).

Inserted Files

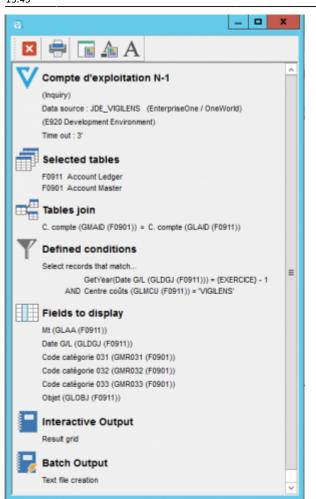
Minserted Files This button allows certain actions on subqueries that have been incorporated into the main query. See Query selection.

₩.	Inserted Files	x
Compte d'exploita	tion N-1	
	Close	

• Displays a preview similar to the main Designer screen.

Last

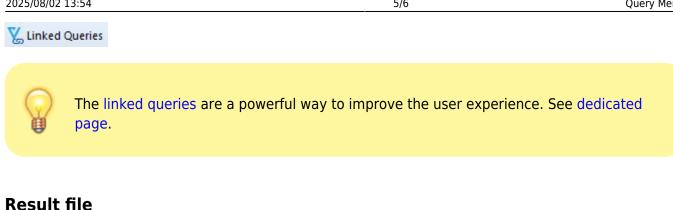
update: 2020/09/10 en:v8_0_0:designer:menus:requete:start https://vigilens.wiki/dokuwiki/doku.php?id=en:v8_0_0:designer:menus:requete:start&rev=1599745553 15:45



- Image: allows us to directly edit the embedded query.
 - $^{ imes 1}$: execution of the embedded query alone.
- E : extract the embedded query.

⊠.	Chemin 🛛 🗙	
	AUTO_EXE_1J EQUIPE FORMATION7 MONITOR NOUVEAUTES 7X Plateforme Demo Extract4DDMRP	
SR PL N-1	Nom par défaut	
	OK Annuler	

Linked Queries



Result Files

Gives access to all the results files available for this query.

×

It is possible to:

- 📴 : open the result file.
- 🔳 : save it on the disk.
- 🔀 : Delete it.

You can select several result files simultaneously to make a mass deletion.



You can't delete a query that has result files.

It is possible to prevent a user from deleting files that are not his or her own. See Authorizations.

Clipboard

×

Classic editing menu

Last

update: 2020/09/10 en:v8_0_0:designer:menus:requete:start https://vigilens.wiki/dokuwiki/doku.php?id=en:v8_0_0:designer:menus:requete:start&rev=1599745553 15:45

From:

https://vigilens.wiki/dokuwiki/ - Vigilens Reporting Knowledge Garden

Permanent link:

https://vigilens.wiki/dokuwiki/doku.php?id=en:v8_0_0:designer:menus:requete:start&rev=1599745553

Last update: 2020/09/10 15:45

