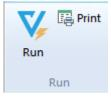
Query Menu

VIGILENS DESIGN	IER	Home	Customisation	Query		
Run 🕼 Print	Open	History F Rename	Publish	Inserted Files Linked Queries Result Files	Paste	A ★→ →A Export Import
Run		Edit		File	Clipboard	Translations

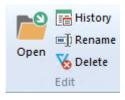
This menu appears only if a query is selected in one of the panels.

Run



- Execute = executes the query using the interactive restitution mode defined at the query level.
- Print = prints the summary of the query.

Edit



Most of these buttons are not used very much, as they have intuitive shortcuts.

- Open = open in edition the selected query = double click on the query.
- Rename = single click on a query or F2 on an already selected query.
- Delete = button Delete on the keyboard.

The History button details the modifications and publications of the selected query.

Last update: 2020/09/10 en:v8_0_0:designer:menus:requete:start https://vigilens.wiki/doku.wiki/doku.php?id=en:v8_0_0:designer:menus:requete:start&rev=1599744219 15:23

History							
Create : 25/01/2019 13:11:06 (ALLIER)							
Modify Share							
01/09/2020 17:08:21 EALLIER							
09/07/2020 17:07:20 DEMO_EN							
16/06/2020 10:24:25 EALLIER							
29/05/2020 11:09:12 EALLIER_FR							
29/05/2020 10:01:47 EALLIER_FR							
Close							
History							
☑ History × Create : 25/01/2019 13:11:06 (ALLIER)							
Create : 25/01/2019 13:11:06 (ALLIER)							
Create : 25/01/2019 13:11:06 (ALLIER)							
Create : 25/01/2019 13:11:06 (ALLIER) Modify Share 01/09/2020 17:08:51 EALLIER - \DEMO\ 16/06/2020 10:24:31 EALLIER - \DEMO\ 29/05/2020 11:09:18 EALLIER_FR - \DE							
Create : 25/01/2019 13:11:06 (ALLIER) Modify Share 01/09/2020 17:08:51 EALLIER - \DEMO\ 16/06/2020 10:24:31 EALLIER - \DEMO\ 29/05/2020 11:09:18 EALLIER_FR - \DE 29/05/2020 10:03:05 EALLIER_FR - \DE							
Create : 25/01/2019 13:11:06 (ALLIER) Modify Share 01/09/2020 17:08:51 EALLIER - \DEMO\ 16/06/2020 10:24:31 EALLIER - \DEMO\ 29/05/2020 11:09:18 EALLIER_FR - \DE							

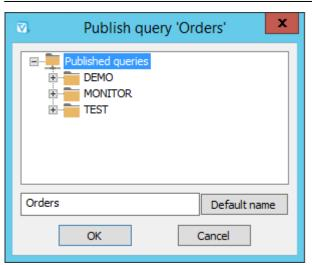
File



Publish



Once the development of a query is complete, it must be published to make it accessible to other users. A location in the shared directory is then requested, as well as a name. Overwriting a shared query is possible with a warning.



It is not necessary to publish subqueries, only the final execution request must be published (subqueries are automatically integrated into the main request).

Inserted Files

This button allows certain actions on subqueries that have been incorporated into the main query. See Query selection.

×

• Displays a preview similar to the main Designer screen.

update: 2020/09/10 en:v8_0_0:designer:menus:requete:start https://vigilens.wiki/dokuwiki/doku.php?id=en:v8_0_0:designer:menus:requete:start&rev=1599744219 15:23



- i allows us to directly edit the embedded query.
- Image: execution of the embedded query alone.
- Letter : extract the embedded query.

₩,	Chemin	X
	AUTO_EXE_1J AUTO_EXE_1J EQUIPE FORMATION7 MONITOR NOUVEAUTES 7X Plateforme Demo Extract4DDMRP	
SR PL N-1		Nom par défaut
	ОК	Annuler

Linked Queries

×



The linked queries are a powerful way to improve the user experience. See dedicated page.

Result file

×

Gives access to all the results files available for this query.

×

It is possible to:

- 📴 : open the result file.
- 🔳 : save it on the disk.
- 🔀 : Delete it.

You can select several result files simultaneously to make a mass deletion.



You can't delete a query that has result files.



It is possible to prevent a user from deleting files that are not his or her own. See Authorizations.

Clipboard

×

Classic editing menu

update: 2020/09/10 en:v8_0_0:designer:menus:requete:start https://vigilens.wiki/dokuwiki/doku.php?id=en:v8_0_0:designer:menus:requete:start&rev=1599744219 15:23

From:

https://vigilens.wiki/dokuwiki/ - Vigilens Reporting Knowledge Garden

Permanent link:

https://vigilens.wiki/dokuwiki/doku.php?id=en:v8_0_0:designer:menus:requete:start&rev=1599744219

Last update: 2020/09/10 15:23

