# **Getting started**

r To navigate the site smoothly, here is some information that will improve your user experience.

# **General organization**

- This site reflects in its organization the menu structure of the tools. Thus, when you are on any page, the page path and the breadcrumb (see below) tell you how to access the screens indicated in the documentation.
- We have tried to illustrate the documentation with as many screenshots as possible. Many of these images can be clicked for more details.
- This site is suitable for mobile display, so we keep the page width small. You can also put the documentation and your Vigilens tool side by side on your PC screen.

### **Table of Contents**



On each page of this site, you can display the table of contents by clicking on the button of the same name. You can then navigate directly to the desired section.

## **Breadcrumb**



It lets you know where you stand in the site tree at all times. You can click one of these elements to go directly to it.

## **Toolbar**

On the left side of your browser is a toolbar. You can enlarge it or open it using the buttons

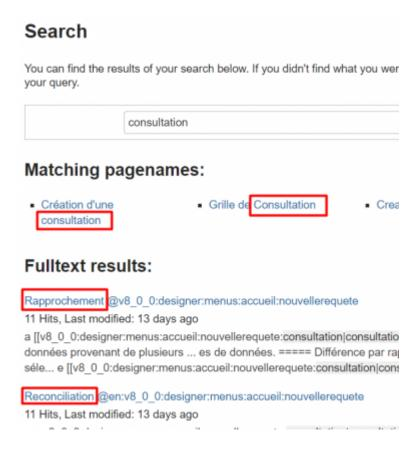


at the top left.

#### Keywords

Wherever you are on the site, you can search by keyword in the current directory and all subdirectories. The search results will provide you with direct links to :

- the pages that have the keyword in their name
- the pages that have the keyword in their text



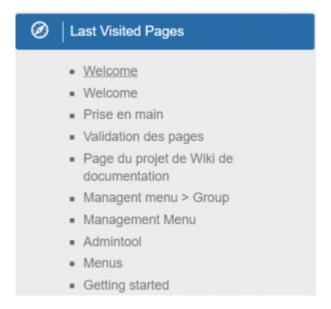
#### **Site Tools**

This is where you can find the site map, which will provide you with an overview of the entire tree structure.

#### Sitemap This is a sitemap over all available pages ordered by one namespaces. → en v8\_0\_0 admintool ▼ menus accueil gestion Menus Admintool designer dmmanage ▶ howto ▶ installation ▶ logmanage ▶ opmanage ▶ web Architecture Vigilens V8.0.0 Version History Getting started Account creation request Welcome projet ▶ v8\_0\_0 Historique des Version Prise en main Demande de création de compte Welcome

## **Last Visited Pages**

To quickly find the pages you have just consulted.



# **Page Tools**

On the right side of the window is another toolbar, dedicated to the current page.

#### **Printing in PDF**



This icon will allow you to export the page as a pdf file.

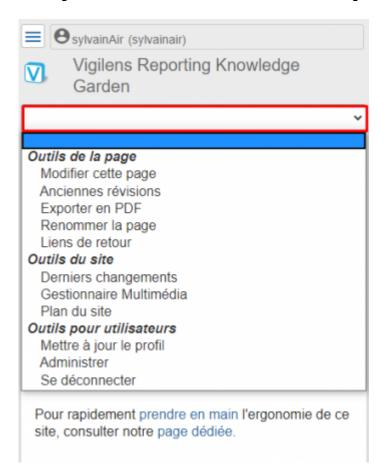
#### **Backlinks**



To see which pages are pointing to where you are.

### **Mobile Version**

This site is suitable for most mobile terminals. Ergonomics is very close to the PC version, except that the Page Tools and Site Tools are accessible through a drop-down list.



From:

https://vigilens.wiki/dokuwiki/ - Vigilens Reporting Knowledge Garden

Permanent link:

https://vigilens.wiki/dokuwiki/doku.php?id=en:priseenmain&rev=1595317206

Last update: 2020/07/21 09:40

